Graph Pattern Matching in GQL and SQL/PGQ

Alin Deutsch deutsch@cs.ucsd.edu UCSD & TigerGraph USA

Keith Hare keith@jcc.com JCC Consulting & Neo4j USA

Tobias Lindaaker tobias.lindaaker@datastax.com DataStax Sweden

> **Jan Michels** jan.michels@oracle.com Oracle **USA**

Petra Selmer petra.selmer@neo4j.com Neo4i UK

Domagoj Vrgoč domagojvrgoc@gmail.com PUC Chile & IMFD Chile

Nadime Francis nadime.francis@univ-eiffel.fr U Gustave Eiffel, CNRS, LIGM Marne-la-Vallée, France

> Bei Li bei@google.com Google **USA**

Victor Marsault victor.marsault@univ-eiffel.fr U Gustave Eiffel, CNRS, LIGM Marne-la-Vallée, France

> Filip Murlak f.murlak@uw.edu.pl University of Warsaw Poland

Oskar van Rest oskar.van.rest@oracle.com Oracle USA

Mingxi Wu mingxi.wu@tigergraph.com TigerGraph **USA**

Alastair Green alastair@acm.org LDBC & Birkbeck HK

Leonid Libkin libkin@ed.ac.uk U Edinburgh & ENS-Paris UK & France

Wim Martens wim.martens@uni-bayreuth.de University of Bayreuth Germany

Stefan Plantikow stefan.plantikow@neo4j.com Neo4j Germany

Hannes Voigt hannes.voigt@neo4j.com Neo4i Germany

Fred Zemke fred.zemke@oracle.com Oracle **USA**

ABSTRACT

As graph databases become widespread, the International Organization for Standardization (ISO) and International Electrotechnical Commission (IEC) have approved a project to create GQL, a standard property graph query language. This complements the SQL/PGQ project, which specifies how to define graph views over a SQL tabular schema, and to run read-only queries against them.

Both projects have been assigned to the ISO/IEC JTC1 SC32 working group for Database Languages, WG3, which continues to maintain and enhance SQL as a whole. This common responsibility helps enforce a policy that the identical core of both PGO and GQL is a graph pattern matching sub-language, here termed GPML.

The WG3 design process is also analyzed by an academic working group, part of the Linked Data Benchmark Council (LDBC), whose

Permission to make digital or hard copies of all or part of this work for personal or classroom use is granted without fee provided that copies are not made or distributed for profit or commercial advantage and that copies bear this notice and the full citation on the first page. Copyrights for components of this work owned by others than ACM must be honored. Abstracting with credit is permitted. To copy otherwise, or republish, to post on servers or to redistribute to lists, requires prior specific permission and/or a

© 2022 Association for Computing Machinery. ACM ISBN 978-1-4503-9249-5/22/06...\$15.00 https://doi.org/10.1145/3514221.3526057

fee. Request permissions from permissions@acm.org. SIGMOD '22, June 12-17, 2022, Philadelphia, PA, USA

task is to produce a formal semantics of these graph data languages, which complements their standard specifications.

This paper, written by members of WG3 and LDBC, presents the key elements of the GPML of SQL/PGQ and GQL in advance of the publication of these new standards.

CCS CONCEPTS

 Information systems → Ouery languages for non-relational engines; Graph-based database models; • General and reference → Computing standards, RFCs and guidelines.

KEYWORDS

Graph database, Property graph, Query Language, Pattern matching, Standardization, GQL, SQL

ACM Reference Format:

Alin Deutsch, Nadime Francis, Alastair Green, Keith Hare, Bei Li, Leonid Libkin, Tobias Lindaaker, Victor Marsault, Wim Martens, Jan Michels, Filip Murlak, Stefan Plantikow, Petra Selmer, Oskar van Rest, Hannes Voigt, Domagoj Vrgoč, Mingxi Wu, and Fred Zemke. 2022. Graph Pattern Matching in GQL and SQL/PGQ. In Proceedings of the 2022 International Conference on Management of Data (SIGMOD '22), June 12-17, 2022, Philadelphia, PA, USA. ACM, New York, NY, USA, 13 pages. https://doi.org/10.1145/3514221.3526057

1 INTRODUCTION

Graph databases are becoming widely used [39]. Many applications require graph-structured data for analysis: they are found in a variety of scientific domains, such as biology and chemistry[25]. Machine learning increasingly centres on graph networks [22, 29]. Business transaction records, and derived metrics and control data, are viewed as graphs to detect fraud patterns, understand market trends and customer behaviours, and to model data lineage and complex access control rules.

Graphs appeal to many kinds of users because the graph data model is akin to conceptual models, which reflect our intuitive view of information as the properties of entities and their relationships. Human knowledge, when gathered incrementally as linked data items, naturally falls into the shape of a graph: this is visible in open-source knowledge graphs, such as Wikidata and DBpedia, and in the internal knowledge bases that big tech companies build in order to inform their decision and service-oriented tasks.

Two of the most popular ways of representing graphs are the *Resource Description Framework* (RDF) [15], and *property graphs* [3]. In RDF, the data is modelled as a directed edge-labelled graph. On the other hand, property graph models the data as a mixed (that is, partially directed) multigraph. Both nodes and edges can be labelled, and also attributed (that is, associated with property/value pairs). In this paper we focus on property graphs.

The property graph data model has gained adoption in many commercial database systems. Examples include AgensGraph, Amazon Neptune, ArangoDB, CosmosDB, DataStax Enterprise Graph, HANA Graph, IBM Db2 Graph, JanusGraph, Neo4j, Oracle Server and PGX, RedisGraph, Sparksee, Stardog, and TigerGraph. Unlike RDF with its query language SPARQL [23], which is a W3C standard, property graph systems possess disparate storage models and querying facilities, present either in the form of APIs like Gremlin, or, since 2010, in the form of declarative graph query languages including Cypher from Neo4j [20], GSQL from TigerGraph [40], and PGQL from Oracle [26], as well as industry/academia prototypes such as G-CORE [2]. Pre-existing property graph data languages overlap substantially in core features, but each has also introduced unique innovations. The 2015 openCypher project has led to a widening industrial use of Cypher as a language for property graphs, but did not succeed on its own in establishing a standard.

As graph data management has expanded as a product category, the lack of a standard query language (and associated sublanguages for schema definition) for property graphs has been felt more strongly. The situation resembles the early days of the relational/tabular data model, which led to the standardization of SQL, a hugely successful lingua franca. In 2019 the Joint Technical Committee 1 of ISO/IEC, which defines information technology standards for the International Organization for Standardization, and International Electrotechnical Commission, approved a project to create GQL, a standard property graph query language with full CRUD (create/read/update/delete) and catalog capability. GQL builds on prior graph languages, as well as a new part 16 of SQL, in development since 2017, called SQL/PGQ. PGQ (short for property graph queries) specifies how to define graph views over a SQL tabular schema, and to run read-only queries over such views, that can be projected by a SQL SELECT statement.

GQL and SQL/PGQ share a common data model, and a common graph pattern matching language, called GPML throughout the paper. Both language projects have been assigned to the ISO/IEC JTC1 SC32 (Subcommittee 32) Working Group for Database Languages (WG3) which continues to be responsible for maintaining and enhancing SQL as a whole. This structure serves a policy that GPML be kept identical in GQL and SQL/PGQ. The common GPML sublanguage is the central subject of this paper.

Graph query languages extract data from a graph that matches a graph pattern. In GPML a graph pattern is a tuple of path patterns, which when applied to a property graph, results in a set of *path bindings*, each mapping variables in the expression to graph elements (node and edges) forming a path in the graph. These *variable bindings* can be used to refer to the graph elements and the values of their properties. The way in which path bindings are projected to produce query results varies between SQL/PGQ and GQL, but the set of path bindings matching a path pattern for a given graph (prior to result projection) will be the same for both languages.

The standards process for both languages is governed by WG3, whose expert members represent the national standards bodies of China, Denmark, Finland, Germany, Japan, Korea, the Netherlands, Sweden, the UK, and the USA. In addition WG3 has a liaison relationship with Linked Data Benchmark Council (LDBC). LDBC is a consortium of industrial companies, research institutes, academic researchers and consultants. LDBC defines benchmark standards for graph data workloads, but also supports the work of WG3 on GQL and SQL/PGQ by adding the expertise of its members to suggest improvements, or new ideas that may ultimately be incorporated in the official standards (for example, the Property Graph Schema Working Group in LDBC). As part of this process, an academic group was created under the auspices of LDBC, called FSWG (Formal Semantics Working Group). Members of this group previously provided a complete formal semantics of Cypher features [20]. The group's goal was to scrutinize and comment on the design of the GPML sublanguage, and to suggest improvements.

This paper gives an accessible summary of the GPML of GQL and SQL/PGQ. It does so before these two standards are published, and before vendors (including those which are represented in the author list) have released implementations of the features of GPML—but at an advanced stage of consensus on its scope and design.

The paper is organized as follows. In Section 2 we review the property graph model and in Section 3 we give a brief overview of pattern matching facilities in existing languages and survey related work. Section 4 describes the main functionalities of the GPML of GQL and SQL/PGQ. In Section 5 we explain how the language ensures finiteness of outputs, as there could be infinitely many cyclic paths in a graph. Section 6 provides a detailed explanation of the pattern-matching algorithm by means of an example. Section 7 describes future plans in terms of the Standard release, industrial implementations, and new research questions that the GPML poses.

2 PROPERTY GRAPHS

To describe property graphs, we use a common application scenario involving banking and financial transactions (used, e.g., for fraud detection). Figure 1 is an example of a property graph containing information about bank accounts, their location, their associated

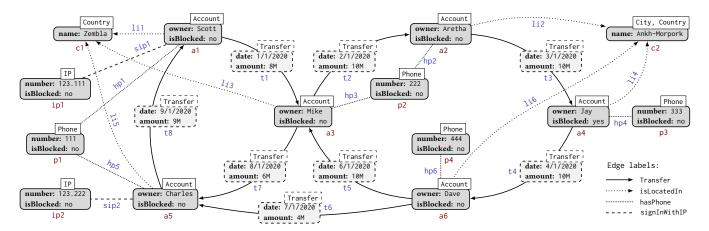


Figure 1: A property graph with information on bank accounts, their location, and financial transations.

Account			Transfer					Country		CityCountry		
ID	owner	isBlocked	ID	A_ID1	A_ID2	date	amount		ID	name	ID	name
a1	Scott	no	t1	a1	a3	1/1/2020	8M	•	c1	Zembla	c2	Ankh-Morpork
a2	Aretha	no	t2	a3	a2	2/1/2020	10M					
÷	:	:	÷	:	:	:	:					

Figure 2: Excerpts of some of the tables of the tabular representation of the property graph in Figure 1.

phone numbers and IP addresses, and financial transactions between them. The graph contains *nodes*, which are connected by *edges*. Nodes and edges are identified by *node identifiers* (a1, ..., a6, c1, c2, p1, ..., p4, ip1, ip2) and *edge identifiers* (t1, ..., t8, li1, ..., li6, hp1, ..., hp6, sip1, sip2), respectively. Furthermore, both nodes and edges can carry *labels* (e.g., Account, City, isLocatedIn, Transfer) and *property/value pairs* (e.g., owner/Mike, isBlocked/no). In figures, we depict node information in solid boxes, and edge information in dashed boxes. We use the umbrella term *element* to refer to nodes or edges. When clear from the context, we do not distinguish node identifiers from nodes (similarly for edges).

In graph-theoretic literature, graphs are usually defined as pairs $\langle V, E \rangle$ of vertices V and edges E which are either two-element subsets of V for undirected graphs, or pairs of vertices for directed graphs. In contrast, property graphs are multigraphs (there can be multiple edges between two endpoint nodes); pseudographs (there can be an edge looping from a node to itself); they are mixed, or $partially\ directed$: an edge can be undirected, or can have source and target nodes, in which case it is directed from the source to the target. They are also attributed: graph elements can have attributes (a disjoint union of labels and properties).

This is summarized in the following definition. Assume that \mathcal{L} , \mathcal{P} , and Val are countably infinite sets, containing *labels*, *property names*, and *property values*, respectively.

Definition 2.1 (Property Graph). A property graph is defined as a tuple $G = (N, E, \rho, \lambda, \pi)$ where:

- *N* is a finite set of node identifiers;
- *E* is a finite set of edge identifiers; such that $N \cap E = \emptyset$;
- ρ : E → (N × N) ∪ {{u, v} | u, v ∈ N} is a total function mapping edges to ordered or unordered pairs of nodes;

- $\lambda: (N \cup E) \to 2^{\mathcal{L}}$ is a total function mapping node and edge identifiers to sets of labels (including the empty set);
- $\pi: (N \cup E) \times \mathcal{P} \longrightarrow \text{Val}$ is a partial function mapping elements and property names to property values.

We call an edge e directed if $\rho(e) \in N \times N$ and undirected if $\rho(e) \in \{\{u,v\} \mid u,v \in N\}$. In both cases we say that e connects u and v. Notice that both directed and undirected edges allow u=v, in which case the edge is a self-loop. Furthermore, the definition allows both directed and undirected edges to carry labels and data. Indeed, λ and π can be defined for directed and undirected edges. The definition does not preclude having two different edges connecting the same nodes. For more details we refer the reader to [21].

A property graph has a graph representation, which is illustrated in Figure 1, but it also has a tabular representation, which is illustrated in Figure 2. In the graph representation, we depicted the nodes in red and the edges in blue. We depicted the properties and values associated to elements in grey rounded rectangles and most of the labels in white rectangles. To avoid clutter however, we have omitted the labels on some edges (namely <code>islocatedIn</code>, <code>hasPhone</code>, and <code>signInWithIP</code>). The tabular representation has a relation for every combination of labels that appears on some node or edge in the graph. For instance, every label that appears in Figure 1 is a relation name in the tabular representation, except <code>City</code>, which does not appear by itself. It does appear together with Country (on node c2), so the tabular representation has a relation named CityCountry, which contains node c2.

A *path* is an alternating sequence of nodes and edges such that: (1) it starts and ends with a node; and (2) subsequent nodes are connected by the edge between them. (As is usual in the graph database literature [6, 33, 34, 42], we use the term path for what is

called *walk* in the graph theory literature [9].) We write paths as path(c1,li1,a1,t1,a3,hp3,p2) indicating a path from node c1 to node p2 that first follows edge li1 in reverse direction, then the edge t1 in forward direction, and then the undirected edge hp3.

3 GRAPH PATTERN MATCHING TODAY

3.1 Existing Languages

As identified in a recent survey of modern graph query languages [3], when querying graph databases, one usually starts by selecting atomic graph elements, such as nodes, edges, or paths. Coming back to our example from Figure 1, basic elements we might want to select are, for instance:

- All the nodes representing a blocked account;
- All the edges representing a money transfer from a blocked to a non-blocked account that occurred on a specific date;
- All the paths whose edges represent money transfers, and that start in a non-blocked account, but end in a blocked one.

In an abstract sense, we could represent these elements as patterns shown in Figure 3. In addition to standard elements of a property graph, these graph patterns also attach variables x, y, e, etc. to different parts of the patterns. To match such a pattern in a property graph, we need a mapping that links the node patterns to nodes in the graph, and similarly with edge and path patterns. For instance, the pattern (a) from Figure 3 matches to an Account node such that the value of the property isBlocked is set to yes. Similarly, the pattern (b) of Figure 3 matches the node variables x and y to two accounts (the first one blocked, and the second one not), while e matches an edge of type Transfer connecting these two nodes, with the value of date set to 3/1/2020.

The most interesting pattern, shown in Figure 3(c), specifies a path of arbitrary length. Starting from [32], specifying paths via regular expressions over edge types has been well established both in the research community [3, 6, 12, 42] and in the industry [20, 26, 36, 40]. Several ways of defining valid paths (simple, arbitrary, etc.) have been proposed [20, 33]; we discuss them in later sections.

With these basic building blocks at hand, we can define more complex graph patterns. For instance, assume that in the property graph from Figure 1, we want to identify all pairs of owners with accounts that are located in Ankh-Morpork, and are connected by a path of (arbitrarily many) money transfers. Additionally, we might want to stipulate that the first account is blocked, while the second one is not blocked. Following our graphical representation, one can visualize this query as the graph pattern in Figure 4. Notice that the pattern only specifies what we want to match in the graph, not what we want to output (the owners of x and y).

In general, a graph pattern specifies a set of nodes and their connections via edges and paths, filtered according to labels and values of some of their properties. Such a graph-shaped query gets matched to the graph database to obtain a (collection of) result(s). Graph patterns form the core of most existing graph query languages, and have been present in academic research (under the name of conjunctive regular path queries, or CRPQs [6, 11, 42]), in W3C recommendations (e.g. SPARQL [36]), and in existing property graph engines [20, 26, 34, 40]. We next summarize the support for graph patterns in SPARQL, Neo4j's Cypher, Oracle PGQL, and TigerGraph's GSQL. For historical reasons, we begin with SPARQL.

The SPARQL standard [36] prescribes graph pattern matching on edge-labeled graphs represented as a single ternary relation. Neither labels nor properties are present in SPARQL, and matching is done only between nodes and constants. Path queries are supported by means of property paths [23] that permit full 2RPQs [12] under arbitrary path semantics. In order to avoid infinite results when cycles are present, SPARQL prescribes that one can only check for the existence of a path between a pair of nodes, but cannot count the number of such paths, or try to reconstruct them [5, 28]. A much simplified version of the query from Figure 4 in SPARQL (assuming cities are identified by their names), would be the following:

The most common query language for property graphs is Cypher [20] that originated at Neo4j and has since been implemented by vendors such as Amazon, Agens Graph, Katana Graph, Memgraph, RedisGraph, and SAP HANA [35]. The owners of the accounts in the query from Figure 4 can be found with Cypher as follows:

```
MATCH (a:Account {isBlocked:'no'})
-[:isLocatedIn]->(g:City {name:'Ankh-Morpork'})
<-[:isLocatedIn]-(b:Account {isBlocked:'yes'}),
p = (a)-[:Transfer*1..]->(b)
RETURN a.owner, b.owner
```

The query first matches the variables a and b to an unblocked and a blocked account located in Ankh-Morpork, using its "ASCII-art" syntax for specifying edges. It then matches p to a whole path of transfers of arbitrary length from a to b, and returns the owners. Unlike SPARQL, Cypher allows returning paths: we can return p simply by including it in the **RETURN** clause.

Cypher's pattern matching has multiple other features. It permits label disjunctions and inline predicates in variable-length path patterns: MATCH (a) – [:X|Y*{weight:1}] -> (b). It supports testing for the presence or absence of a path relative to an element specified in a match: MATCH (a:Person) -> (:Cat) WHERE NOT (a) -> (:Dog). Cypher also allows additional operations on matched paths such as returning a single shortest or all shortest paths, returning all nodes or edges in a path, the length of a path, as well as the number of paths found.

PGQL (Property Graph Query Language) [41] is a SQL-like graph pattern matching query language that is open-sourced by Oracle. Where features overlap, PGQL follows SQL's syntax and semantics, such as in **SELECT**, **WHERE**, **GROUP BY**, **HAVING**, and **ORDER BY**, as well as for functions, aggregations, predicates, existential, and scalar subqueries. The core of a PGQL query is the graph pattern, which is spread over multiple **MATCH** clauses that are syntactically placed inside the **FROM** clause. The owners of the accounts of the query in Figure 4 can be found as follows.

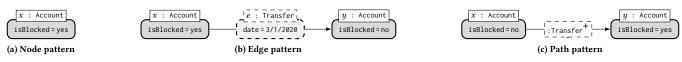


Figure 3: Graphical representation of a node pattern, an edge pattern and a path pattern

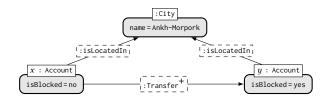


Figure 4: Pattern of fraudulent accounts in Ankh-Morpork.

We can return the whole path of Transfer edges between x and y by replacing the first line of the query with SELECT x.owner AS A, y.owner AS B, LISTAGG (e.ID, ', '), assuming that e.ID is the ID of edge e. Here, the variable e is treated as a group variable that matches subsequent edges of the path and can be used to aggregate data along paths of variable length. For example, one can compute the length of the path using COUNT (e), or filter out paths with repeated edges using WHERE COUNT (e) = COUNT (DISTINCT e). The aggregate LISTAGG (e.ID, ', ') produces a comma-separated list of values encoded as a single string of characters. ANY is used to obtain an arbitrary single path from x to y. PGQL supports also ANY SHORTEST, ALL SHORTEST, TOP k SHORTEST, ANY CHEAPEST, and TOP k CHEAPEST, allowing for retrieving multiple paths between a pair of nodes. ALL gives all paths but requires an upper bound on the path length, e.g., {1,4} instead of +.

The design philosophy behind TigerGraph's GSQL (Graph SQL) language [16, 40] is to flatten the learning curve for the largest community of potential adopters, namely SQL programmers. Like PGQL, GSQL supports SQL-style **SELECT**, **WHERE**, **GROUP BY**, **HAVING**, **LIMIT** and **ORDER BY** clauses, aggregation, and graph patterns in the **FROM** clause. The running example query from Figure 4 is expressed in GSQL as follows, using table T to hold the result.

GSQL's default semantics is **ALL SHORTEST**, hence there is no upper bound on the + quantifier. While supporting group and path variables is on the near-future roadmap for GSQL, this is merely a matter of adding syntactic sugar as they are currently expressible using a GSQL-specific aggregation paradigm based on *accumulators*. These are containers that can be attached at query time to the vertices and written to during the pattern matching phase. Accumulator inputs are aggregated via pre- or user-defined binary operators. Accumulator-based aggregation was shown to enjoy expressivity and efficiency benefits over SQL-style aggregation [17].

3.2 Related Work

GPML is the culmination of a long evolution of graph query languages, including contributions in research, standards and practice, too rich to survey comprehensively here. We discuss related work only in broad strokes and refer the reader to existing surveys [3, 42].

GPML's graph patterns extend the celebrated language of Conjunctive Regular Path Queries (CRPQ) introduced in [14] and studied in a plethora of follow-up work (e.g. [7, 8, 11-13, 19]). In their first incarnation, CRPQs operated over property-less graphs, but subsequent work considered graphs with data annotations (e.g. [27]), which are ancestors of today's property graphs. Notable early graph query languages derived from CRPQs include G [14], StruQL [18], Lorel [1] and WebSQL [31]. Syntactically, GPML graph patterns extend CRPQs by introducing group variables and variables binding to entire paths. The latter allows GPML to treat paths as first-class citizens, as advocated in the G-CORE proposal [2]. Semantically, graph patterns extend CRPQs by supporting a finergrained notion of match, which permits binding variables to paths, using multiplicity-sensitive aggregation such as sum, count, and average, and restricting the number of possible returned paths. These features are original contributions of GPML.

GPML patterns share many features with pattern standards developed for different data models. *XML documents* [10] correspond to tree-shaped, vertex-labeled graphs. The XPath [37] World-Wide Web Consortium (W3C) standard describes patterns that roughly correspond to GPML path patterns that can be combined into tree-shaped structures; the use of variables is limited. The XQuery [38] standard supports comma-separated lists of XPath patterns, stitched together with node variables. *Knowledge Graphs* [24] corresponding to the *RDF* standard [15], also admit pattern-based querying, for instance using the SPARQL W3C standard query language [23]. Patterns consist once more of variables (binding to the RDF counterpart of nodes and edges) and regular path expressions. To deal with cycles, and potentially infinite number of matching paths [5, 30], SPARQL deploys the "endpoint semantics" of paths, and will only return start/end point of a path, instead of the matching path itself.

4 GRAPH PATTERN MATCHING LANGUAGE

Recall that we use the acronym GPML to denote the common graph pattern matching language that is shared by SQL/PGQ and GQL. In the database domain there is no standard or product by those initials to our knowledge; it is just a convenient abbreviation for this paper. This section is devoted to explaining how GPML works. In general, a GPML pattern is an expression of the form:

MATCH Pattern

where Pattern is a pattern specifying the parts of our input property graph we want to explore. The MATCH clause may be optionally followed by a WHERE clause to filter the results; we discuss it later in the section. For example, the following expression retrieves all the accounts in our graph from Figure 1 that are not blocked:

```
MATCH (x:Account WHERE x.isBlocked='no')
```

Intuitively, this pattern, which is an example of a *node pattern*, binds to x all the nodes in the graph which have the label Account, and whose isBlocked property has the value no. Another basic pattern, called the *edge pattern* extracts edges from our graph. For instance, the following pattern asks for all the edges which represent transfers with a value of more than 5 million:

We shall use shorthands such as 5M for readability. The variable e gets bound to an edge in our graph, giving us access to its data. We later explain how one can also retrieve the endpoints of the edge. Generally, node and edge patterns retrieve graph elements – nodes and edges – and can then be combined in more complex ways to define paths and patterns present in our graph. In what follows we specify how all of this is supported in GPML. We start by expanding on our definition of node and edge patterns.

4.1 Accessing Nodes and Edges

Node patterns. The most basic query pattern allows the user to fetch nodes inside a property graph. For instance, to extract all of the nodes of the graph, the user can write the following¹

MATCH (x)

The variable x here is called an *element variable*, since it binds to a graph element. In the case of x, it will be bound to a node in the graph, since it is placed inside the () braces, which signify that we are talking about a node. For instance, if evaluated on the property graph from Section 2, this query will return bindings that map x to accounts, cities, phones, and IPs.²

Of course, one rarely wants to obtain all the nodes in a graph, and usually will want to restrict the obtained results in some way. A natural way to do this is to look only for nodes with a specific label. GPML does this via *label expressions*. For instance, to return nodes that correspond to accounts, one writes:

Here the label is explicitly specified, and only nodes with the label Account will now be bound to x. More generally, label expressions allow conjunctions (ϵ), disjunctions (ϵ), negations (ϵ), and grouping of individual labels by using parentheses. For instance, to capture all the nodes that are either accounts, or IP addresses, we would write MATCH (x:Account|IP). There is also a wildcard symbol % matching any label; e.g., (:!%) matches nodes that have no labels.

Further filters on a node restrict the values of some of its properties. As seen earlier, if we are interested only in those accounts that are not blocked, the pattern (x:Account) changes to (x:Account WHERE x.isBlocked='no'). The WHERE clause can be put outside MATCH to be used as a postfilter for produced matches:

MATCH (x:Account)
WHERE x.isBlocked='no'

Orientation	Edge pattern	Abbreviation
Pointing left	<-[spec]-	<-
Undirected	~[spec]~	~
Pointing right	-[spec]->	->
Left or undirected	<~[spec]~	<~
Undirected or right	~[spec]~>	~>
Left or right	<-[spec]->	<->
Left, undirected or right	-[spec]-	_

Figure 5: Table of edge patterns.

The WHERE clause can support a host of search conditions, and these may be combined into logical statements using AND, OR, and NOT.

We note that each of the restricting elements in a node pattern (e.g. the variable, the label specification, or the WHERE condition) is optional. That is, any of them can be either present or absent. This makes the following the simplest possible node pattern: MATCH (). Since there is no variable, there is no syntax to reference the nodes bound to this pattern; consequently it is of little use standing alone as the sole element pattern as in this example. However, below we explain how such a pattern can be combined with edge patterns in order to extract paths and patterns in the graph. Intuitively, this construct will allow us to have a placeholder for any node in the graph, thus allowing us to link it with other graph elements.

Edge patterns. These let us explore an edge connecting two nodes. A basic way of doing this is via the pattern 3

which searches all the directed edges in the graph, and binds them to the element variable e. That is, the bindings generated by this pattern will map e to any identifier of a directed edge in the graph. If we wish to use specific types of edges (e.g. undirected), this can be done by special symbols used in the edge pattern. For example, all undirected edges can be recovered by **MATCH** $\sim [e] \sim$.

The full specification of possible edge direction restrictions and their combinations is provided in Figure 5. In the figure, *spec* is an optional element of the form e:labelExpr WHERE condition, where labelExpr and condition are as in node patterns above; when *spec* is omitted, the abbreviated version can be used. As an example, if we want edges that are either undirected, or directed from right to left, we could write <~[e]~.

Similarly to node patterns, we can restrict which edges we wish to return by specifying their labels, or using the WHERE clause, as was shown earlier with the example that restricted Transfer edges to those with the amount exceeding 5 million. Both label expressions and the WHERE clause can use the same constructs as in the case of node patterns. Similarly to node patterns, edge patterns need not specify an element variable. This will become useful later on when defining more complex patterns.

4.2 Building Path Patterns by Concatenation

Node and edge patterns can be chained together to form a *path pattern*. The most natural way to do this is to ask for edges in the graph, together with their source and target nodes, as in:

 $^{^1{\}rm The}$ ascii art () used for nodes is meant to be suggestive of how nodes are usually drawn as circles in visual representation of a graph.

²For now we model query evaluation as a process taking a property graph and a query pattern as input, and producing as output a multiset of *bindings* from the set of variables to the set containing graph elements and property values. In Section 6 we extend this to capture more advanced objects such as arbitrary length paths.

³Here again we use the ascii art **-[]->** to mimic how one draws an edge in a graph.

The bindings generated by this pattern will map e to an edge in the property graph, and x and y to its source and target node, respectively. If we do not specify direction and write (x)-[e]-(y), then each edge will be returned twice, once for each direction in which it is traversed. Edge direction, edge (un)directedness, or any filter on nodes/edges can be used as in the examples above. For instance, to ask for a source account of every transfer that reaches an account with the owner equal to Aretha, we write:

```
MATCH (y WHERE y.owner=Aretha) <- [e:Transfer] - (x)
```

Even if the edge pattern is ambiguous about the orientation of e, we may wish to refer to this orientation in a postfilter. We can do this using the predicates e IS DIRECTED, s IS SOURCE OF e, and d IS DESTINATION OF e.

One can keep on alternating edge and node patterns to create more complex path patterns. For instance, the query

```
MATCH (s)-[e]->(m)-[f]->(t)
```

extracts all directed paths of length two in the graph. Variable s is bound to the id of the source node of the path, t is bound to the id of the target node, and m to the middle node. Similarly, variables e and f are bound to the two edge ids of the path, respectively. Executed on the graph in Fig. 1, one of the returned bindings is:

```
s \mapsto a1, e \mapsto t1, m \mapsto a3, f \mapsto t2, t \mapsto a2.
```

We can still use the constructs previously described (filters, orientation, labels) in each individual edge or node pattern; for example:

It searches for substantial transfers from accounts into which a login attempt was made from a blocked phone. The query still extracts paths of length two, but the first edge is undirected and the second is directed and in forward orientation. Hence, each returned binding maps p, a1, a2 to nodes n_1 , n_2 , n_3 , and e, t to edges e_1 , e_2 , such that e_1 links n_2 and n_1 , while e_2 goes from n_2 to n_3 .

Moreover, one may use the same variable multiple times in order to impose topological constraints on the matched paths via an implicit equi-join on the repeated variable. For instance in the query below, the variable ${\tt s}$ is used twice; hence this query finds "triangles" of accounts involved in money transfers; the reuse of variable ${\tt s}$ ensures that one starts and ends in the same node:

Path patterns permit the use of *path variables*: in the returned bindings, such a path variable is bound to a whole path. In

```
MATCH p = (s)-[:Transfer]->(s1)-[:Transfer]->
(s2)-[:Transfer]->(s)
```

the variable p will be bound to paths of length three of Transfer edges that start and end in the same node. This variable p could be returned, or used to compute a more complex value, for instance an aggregate over the bound path.

As in previous examples, the presence of variables in node or edge patterns is not compulsory. For instance, the query

extracts the transfers between accounts that were accessed from the same phone. Since the hasPhone edges have no additional property, there is no need to return them. It thus returns two bindings:

```
p \mapsto p1, s \mapsto a5, t \mapsto t8, d \mapsto a1

p \mapsto p2, s \mapsto a3, t \mapsto t2, d \mapsto a2
```

4.3 Graph Patterns

Graph patterns combine several path patterns together. As an example, consider the fraud detection query looking for substantial transfers from accounts into which a login attempt was made from a blocked phone. It could be alternatively written as

by splitting the path into two edges and reusing the variable $\,\mathrm{s}\,$ to indicate that these edges share a node. In general, we can put arbitrarily many path patterns together. For example, we can modify the above query by adding a condition that another login attempt into an account was made that did not use a phone:

This pattern looks for three edges coming out of \mathtt{s} which is cumbersome to write as a single path. In such graph patterns, each path pattern produces a set of mappings, which are then joined using variables that are shared between them.

4.4 Quantifiers and Group Variables

GPML includes quantifiers similar to those in Perl and other common "regex" tools. Figure 6 lists the quantifiers of GPML. Quantifiers are written as postfix operators on either a single edge pattern or a parenthesized path pattern (a path pattern enclosed in parentheses or square brackets with an optional where clause). For example, a path of length 2 to 5 of Transfer edges can be sought as follows:

```
MATCH (a:Account)-[:Transfer]->{2,5}(b:Account)
```

As an example using a parenthesized path pattern, consider the problem of finding paths of 2 to 5 Transfer edges between accounts with the same owner:

```
MATCH [ (a:Account)-[:Transfer]->(b:Account)
     WHERE a.owner=b.owner ] {2,5}
```

The pattern does not provide a strict alternation of node and edge patterns; it will be unrolled two to five times, to obtain a sequence of bindings of variables a b a b The where clause here applies to each such pair of a and b bindings separately. As variables a and b will occur multiple times in such a sequence, the notion of binding an element variable to a unique node or vertex is insufficient in this case, and must be expanded to embrace path bindings in which each variable in that sequence is mapped to a graph element. In addition, at the transition between groups, the previous binding of b must be the same as the next binding of a. More about the exact mechanism of such bindings will follow from the detailed example in Section 6.

Quantifier	Description		
{m, n}	between m and n repetitions		
{m, }	m or more repetitions		
*	equivalent to { 0 , }		
+	equivalent to { 1 , }		

Figure 6: Table of quantifiers

As for a quantifier on a bare edge pattern, this is understood by supplying anonymous node patterns to its left and right. For example, if we are interested in pairs of accounts involved in a chain of large transfers of length between 2 and 5 we could write

```
MATCH (a:Account)
  [()-[t:Transfer]->() WHERE t.amount>1M]{2,5}
  (b:Account)
```

Variable references are categorized as either *singleton* or *group*. For example, in predicates such as <code>x.isBlocked='yes'</code>, the variable <code>x</code> is referenced as a singleton. Intuitively, a reference is group if you have to cross a quantifier to get from the reference to the declaration of the variable. To explain this, consider a modification of the above example where we are only interested in chains of transfers with the total value over 10 million:

```
MATCH (a:Account)
  [()-[t:Transfer]->() WHERE t.amount>1M]{2,5}
  (b:Account)
WHERE SUM(t.amount)>10M
```

In this example, the predicate in the edge pattern references t as a singleton, since one does not have to cross the quantifier $\{2,5\}$ to reach its declaration which is in the same edge pattern. The predicate in the final **WHERE** clause, used here as a postfilter, references t in the aggregate **SUM**. In this location one has to cross the quantifier to reach the declaration of t, making it a group reference.

4.5 Path Pattern Union & Multiset Alternation

In GPML there are two forms of union, called path pattern union (with set semantics) and multiset alternation (with multiset semantics). Path pattern union is indicated by an infix vertical bar, whereas multiset alternation uses |+| as its infix operator. An example of path pattern union is

```
MATCH (c:City) | (c:Country)
```

In the sample graph, there are two Country nodes (c1 and c2) and one City node (c2). Thus the first operand produces two results $c \mapsto c1$ and $c \mapsto c2$ and the second operand produces the single result $c \mapsto c2$. Thus the operands produce a duplicate binding to c2, which will be reduced to a single solution in the final result, which has one binding to c1 and one binding to c2.

Rewriting this example with multiset alternation, we have

```
MATCH (c:City) |+| (c:Country)
```

This pattern returns *three* results, one result binding c1 and two results binding c2.

Another example of deduplication using path pattern union is overlapping quantifiers, as in this example:

```
MATCH \rightarrow {1,5} | \rightarrow {3,7}
```

The two quantifiers overlap between 3 and 5; consequently when the results are deduplicated the query is equivalent to

```
MATCH -> {1,7}
```

Using multiset alternation would not deduplicate the overlap in the quantifiers.

4.6 Conditional Variables

Consider

```
MATCH [(x) \rightarrow (y)] | [(x) \rightarrow (z)]
```

Node variable x will be bound if either operand of the path pattern union binds. Variables y and z, on the other hand, are only bound by one operand but not by the other. We say that x is an *unconditional singleton* whereas y and z are *conditional singletons*.

Implicit equi-joins on conditional singletons are disallowed, because they lack intuitive semantics. For instance, in the illegal query

```
MATCH [(x) \rightarrow (y)] \mid [(x) \rightarrow (z)], (y) \rightarrow (w)
```

does the fact that y must bind in the second path pattern imply that y must bind in the path pattern union, thereby effectively excluding the results of the second operand? Implicit equi-joins on conditional singletons were forbidden in order to eliminate such doubts.

Conditional singletons are also introduced by the question mark operator, a postfix operator similar to the quantifiers; for example

MATCH
$$(x) [-> (y)]?$$

In most "regex" tools, the postfix question mark operator is equivalent to the quantifier $\{0,1\}$. In GPML the two operators have almost the same semantics. The difference is that the quantifier $\{0,1\}$ exposes all variables as group, whereas the question mark operator exposes singletons as conditional singletons. This distinction was made so that query-generating tools can solicit upper and lower bounds for a quantifier from the user without having to watch for $\{0,1\}$ as a special case.

5 ASSURING TERMINATION

Written without any restrictions, GPML queries may not terminate as they will return infinitely many matches. Consider for example,

```
MATCH p = (a WHERE a.owner='Dave')
  -[t:Transfer]->*(b WHERE b.owner='Aretha')
```

It asks for paths with any number of transfers between the account owned by <code>Dave</code> and the account owned by <code>Aretha</code>. If evaluated over the graph of Figure 1, this query would have an infinite number of matches, since the path matched by <code>p</code> could include a <code>Transfer</code> loop (e.g., path(a3,t7,a5,t8,a1,t1,a3)) any number of times.

To prevent this behaviour, GPML queries must *demonstrably terminate*; in particular, the number of matches must be finite. To achieve this, GPML uses *restrictors* and *selectors*. Every unbounded quantifier (such as \star above) must be contained in the scope of either a restrictor or a selector or both.

5.1 Restrictors and Selectors

Restrictors. A restrictor is a path predicate (that is, it imposes a condition stating which paths are acceptable) such that the number of matches cannot be infinite. For instance, **TRAIL** forbids the matched path to repeat edges; there are only finitely many edges, therefore there are only finitely many paths with no repeated edges

Keyword	Description
TRAIL	No repeated edges.
ACYCLIC	No repeated nodes.
SIMPLE	No repeated nodes, except that the first and last nodes may be the same.

Figure 7: Table of restrictors

in a graph. Restrictors are listed in Figure 7. Restrictors may be placed either at the head of a path pattern, or at the head of a parenthesized path pattern. If the above example is written as

```
MATCH TRAIL p = (a WHERE a.owner='Dave')
-[t:Transfer]->*(b WHERE b.owner='Aretha')
```

then, executed on the graph of Fig. 1, returns three bindings for p:

```
path(a6,t5,a3,t2,a2)
path(a6,t6,a5,t8,a1,t1,a3,t2,a2)
path(a6,t5,a3,t7,a5,t8,a1,t1,a3,t2,a2)
```

Note that the last path repeats the node a3; it is allowed by **TRAIL** but would be forbidden by the restrictor **ACYCLIC**. Note also that

```
path(a6, t5, a3, t2, a2, t3, a4, t4, a6, t5, a3, t2, a2)
```

which traverses the Transfer cycle starting and ending in a6, is not a trail, and is thus not returned.

Selectors. A selector is an algorithm that partitions the solution space into *parts*, and selects a finite number of matches per part. There is one part per pair of endpoints (s,t), and it contains all paths in the solution space that start in s and end in t. For instance, **ALL SHORTEST** keeps the paths having the shortest length within each part. Note that the shortest length is can differ from part to part. Selectors are listed in Figure 8. Selectors may only be placed at the head of a path pattern. As an example, replacing **TRAIL** with **ANY SHORTEST** in the above query finds any one of the shortest paths between the nodes a6 and a2. In this case, there is only one shortest path between these nodes and thus p is bound to path(a6, t5, a3, t2, a2).

Combining restrictors and selectors. At the conceptual level, restrictors can be seen as operating during pattern matching while selectors operate afterwards. That is, if combined, selectors are always applied *after* restrictors. For instance, consider the query:

MATCH ALL SHORTEST TRAIL

```
p = (a WHERE a.owner='Dave')
   -[t:Transfer]->*(b WHERE b.owner='Aretha')
   -[r:Transfer]->*(c WHERE c.owner='Mike')
```

It selects the shortest paths *among* the trails going from node a6 to node a3 and passing though a2. It returns two bindings for p:

```
path(a6,t5,a3,t2,a2,t3,a4,t4,a6,t6,a5,t8,a1,t1,a3)
path(a6,t6,a5,t8,a1,t1,a3,t2,a2,t3,a4,t4,a6,t5,a3)
```

The path path (a6, t5, a3, t2, a2, t3, a4, t4, a6, t5, a3) is not considered: it is shorter but it is not a trail.

Keyword	Description			
ANY SHORTEST	Selects one path with shortest length from each part. Non-deterministic.			
ALL SHORTEST	Selects all paths in each part that have the minimal length in the part. Deterministic.			
ANY	Selects one path in each part arbitrarily. Non-deterministic.			
any k	Selects arbitrary k paths in each part (if fewer than k , then all are retained). Non-deterministic.			
shortest k	Selects the shortest k paths (if fewer than k , then all are retained). Non-deterministic.			
SHORTEST k GROUP	In each part, sorts the paths by length, groups paths with the same length, then selects all paths in the first k groups (if fewer than k , then all are retained). Deterministic.			

Figure 8: Table of selectors

5.2 Prefilters and Postfilters of Selectors

When working with selectors, it is important to differentiate *pre-filters* from *postfilters*. A prefilter is a predicate applied before selection; a postfilter is a predicate applied after selection. In GPML, postfilters are expressed in the final **WHERE** clause, whereas pre-filters are expressed in element patterns or parenthesized path patterns within the selector's path pattern.

For example, suppose we want to find the shortest path from Scott to Charles passing through an account that is blocked:

MATCH ALL SHORTEST

```
(p:Account WHERE p.owner='Scott')
->+ (q:Account WHERE q.isBlocked='yes')
->+ (r:Account WHERE r.owner='Charles')
```

Note that all predicates in this example are expressed in element patterns, therefore they are all prefilters. The only solution is the path(a1,t1,a3,t2,a2,t3,a4, t4,a6,t5,a3,t7,a5), in which q is bound to a4 (Jay, the only blocked account).

It would be a mistake to place the predicate on ${\bf q}$ in the final where clause, like this:

MATCH ALL SHORTEST

```
(p:Account WHERE p.owner='Scott')
->+ (q:Account)
->+ (r:Account WHERE r.owner='Charles')
WHERE q.isblocked='yes'
```

The shortest path from Scott to Charles is path(a1,t1,a3,t7,a5) with q bound to a3, which will be the result of the selector, but this result is then filtered out by the final WHERE clause because a3 is not blocked. Consequently this query finds no result. The original problem statement had the predicate "passing through an Account that is blocked" as a prefilter, therefore the query placing it as a postfilter is incorrect.

5.3 Aggregates of Unbounded Group Variables

There is another subtle way of having non-terminating queries that must be ruled out by GPML. Consider this query:

```
MATCH ALL SHORTEST [(x)-[e]->*(y)
WHERE COUNT(e.*)/(COUNT(e.*)+1)>1]
```

Note carefully that the predicate is within a parenthesized path pattern, therefore it is a prefilter. As a prefilter, the group variable e has not yet passed through the selector **ALL SHORTEST**; consequently the predicate sees e as effectively unbounded.

If a match has 0 edges, the quotient in the **WHERE** clause is 0; if it has 1 edge, the quotient is 1/2; if it has 2 edges, the quotient is 2/3; etc. The quotient can never exceed 1. This is easily seen by human reason, but generalizing this observation to any aggregate on an unbounded element reference is not obvious. For example, suppose the aggregate were $\mathbf{AVG}(e.x)$; the behavior of \mathbf{AVG} on an unbounded collection of property references is not easy to anticipate. A few aggregates (MAX, MIN, COUNT) are monotonic, which might permit reasoning on simple expressions such as linear combinations, but it is currently expected that GPML will simply prohibit all predicates on unbounded groups to ensure termination.

6 EXECUTION MODEL BY EXAMPLE

We illustrate GPML evaluation using a step-by-step example. The output of the example query is a set of *path bindings*, that is path where elements are optionally associated with variables (see Sect 6.4 for details). The key steps in the pattern matching execution model, as reflected in the forthcoming standard, are as follows.

Normalization GPML provides syntactic sugar to help write patterns; this step puts patterns in a canonical form.

Expansion The pattern is expanded into a set of *rigid patterns* without any kind of disjunction. Intuitively, a rigid pattern is one that could be expressed by a SQL equi-join query. Formally, it is a pattern without quantifiers, union or multiset alternation. The expansion also annotates each rigid pattern to enable tracking the provenance of the syntax constructs.

Rigid-pattern matching For each rigid pattern, one computes a set of *path bindings*. Each elementary construct of the rigid pattern is computed independently and then the results are joined together on variables with the same name.

Reduction and deduplication of path bindings. The path bindings matched by the rigid patterns are *reduced* by removing annotations and then collected into a set. This implies a deduplication step since different path bindings might become equal after reduction, and only one copy is kept.

6.1 Running Example

The remainder of this section gives a detailed account of how pattern matching is computed for the following query.

This query finds sequences of transfers of arbitrary length that start and end with account owner Jay, as well as the location (city or country) of Jay. To ensure termination, the **TRAIL** mode is used.

6.2 Normalization

The first step of normalization makes each sequence of node and edge patterns consistent. More precisely, it introduces empty node and edge patterns in order to make each such sequence start with a node pattern, end with a node pattern, and alternate between node and edge patterns. In addition, syntactic sugar is expanded, e.g., quantifier + is replaced by {1,}. Hence, the pattern becomes:

We then introduce a fresh variable into each anonymous node and edge pattern (that is, a pattern that is not assigned to a variable). The fresh node and edge variables are denoted by \Box_x and $-_x$, respectively, for some index x. The pattern then becomes

```
(a WHERE a.owner='Jay')
[(\Box_i)-[b:Transfer WHERE b.amount>5M]->(\Box_{ii})]\{1,\}
(a) [(\Box_{iii})-[-_i:isLocatedIn]->(c:City) |
(\Box_{in})-[-_{ii}:isLocatedIn]->(c:Country)]
```

6.3 Expansion

Expansion turns the pattern into a set of rigid patterns, which fix the number of iterations for each quantifier and a disjunct for each union or alternation. In our query, this amounts to choosing a disjunct in the union ||, and expanding the quantifier $\{1,\}$. While unbounded quantifiers such as $\{1,\}$ make the set infinite, techniques of Section 5 will make the evaluation feasible. The following pattern is one possible expansion, where we expanded the quantifier once and chose the left side of the path pattern union:

```
(a WHERE a.owner='Jay')
(\Box_i^1) - [b^1: Transfer WHERE b^1.amount>5M] -> (\Box_{ii}^1)
(a) (\Box_{iii}) - [-_i: isLocatedIn] -> (c:City)
```

In general, one such pattern is obtained for each $n \in \mathbb{N} \setminus \{0\}$ and each $\ell \in \{\text{City}, \text{Country}\}$: we expand the quantifier n times, and choose either the City or the Country option of the path pattern union. Such a pattern is denoted by $\theta_{n,\ell}$. As an example, the pattern below is $\theta_{n,\text{City}}$.

```
(a WHERE a.owner='Jay')
(\Box_i^1) - [b^1: \text{Transfer WHERE } b^1. \text{amount} > 5\text{M}] -> (\Box_{ii}^1)
(\Box_i^2) - [b^2: \text{Transfer WHERE } b^2. \text{amount} > 5\text{M}] -> (\Box_{ii}^2)
\vdots \qquad \vdots \qquad \vdots
(\Box_i^n) - [b^n: \text{Transfer WHERE } b^n. \text{amount} > 5\text{M}] -> (\Box_{ii}^n)
(a) (\Box_{iii}) - [-_i: \text{isLocatedIn}] -> (\text{c:City})
```

Each group variable is marked by a superscript, corresponding to the iteration of the quantifier the variable is in.

The next step is a clean-up: every node pattern with an anonymous variable is deleted if it is adjacent to another node pattern. The resulting pattern is denoted by $\pi_{n,\ell}$. For instance, $\pi_{n,\text{City}}$ is:

```
(a WHERE a.owner='Jay')
-[b¹:Transfer WHERE b¹.amount>5M]->(\square_{ii}^1)
-[b²:Transfer WHERE b².amount>5M]->(\square_{ii}^2)
\vdots \qquad \vdots \qquad \vdots
-[bʰ:Transfer WHERE bʰ.amount>5M]->(a)
-[-_i:isLocatedIn]->(c:City)
```

6.4 Computation of Path Binding

The matches of rigid patterns are computed independently. The result of the computation is called a *path binding*, which in turn is a sequence of *elementary bindings*. An *elementary binding* is a pair of a variable and a graph element. It is convenient to portray these pairs as tables with two rows: the first row contains the variables, the second row contains the graph elements, and each column is an elementary binding. An example path binding is

a
$$b^1 \square_{ii}^1$$

a4 t4 a6

Consider the rigid path pattern $\pi_{4,\text{City}}$. Each node-edge-node pattern is computed independently using the input graph, and then equi-joined on variables with the same name. The first node-edge-node part of $\pi_{4,\text{City}}$ is

```
(a WHERE a.owner='Jay')
-[b1:Transfer WHERE b1.amount>5M]->(\square_{i:}^1)
```

In the graph it matches only one path binding, the one shown above. The independent computation of the second, third, fourth and fifth parts of $\pi_{4.\text{Citv}}$ provides many path bindings shown below:

```
\square_{ii}^1 \text{ b}^2 \ \square_{ii}^2
                    \Box_{ii}^2 b<sup>3</sup> \Box_{ii}^3 a6 t5 a3
                                          \Box_{ii}^3 b<sup>4</sup> a a6 t5 a3
a6 t5 a3
                                                                    a4 li4 c2
                      a3 t2 a2
                                              a3 t2 a2
a3 t2 a2
                                                                    a6 li6 c2
                       a2 t3 a4
a2 t3 a4
                                              a2 t3 a4
                                                                    a3 li3 c1
 (4 more)
                        (4 more)
                                               (4 more)
                                                                      (3 more)
```

The labels are matched and the WHERE clauses are checked at this stage. Thus, the edge (a6,t6,a5) does not appear anywhere above as it fails the WHERE condition, nor does the edge (ip1,sip1,a1) since it has neither the Transfer nor the isLocatedIn label.

Then the path bindings are concatenated by an implicit equi-join on variables with the same name. In the end there is only one path binding for $\pi_{4,\text{City}}$ given below.

a b
1
 \Box^1_{ii} b 2 \Box^2_{ii} b 3 \Box^3_{ii} b 4 a $-_i$ c a4 t4 a6 t5 a3 t2 a2 t3 a4 li4 c2

Note that variables with different subscript or superscript (e.g., b^1 and b^2) are not joined on.

Restrictors are also checked at this point. For instance, $\pi_{8,Clty}$ has no match. Indeed, a path binding computed by the above join would use the loop (t4,t5,t2,t3) twice, hence would not be a trail.

In the end, $\pi_{n,\ell}$ never has any matches unless n=4 (as presented above) or n=7. The patterns $\pi_{4,\text{City}}$, $\pi_{4,\text{Country}}$, $\pi_{7,\text{City}}$ and $\pi_{7,\text{Country}}$ each have one match given below.

The latter two path bindings are trails, but are not acyclic, since the node a3 appears twice. Thus, they would have been filtered out if we had used the restrictor ACYCLIC instead of TRAIL.

6.5 Reduction and Deduplication

Reduction of path bindings strips variables from their annotations (subscripts and superscripts). In particular, it merges together all variables introduced in anonymous element patterns. The result of reduction in our example is show below:

```
a b b b b b b a - c
a4 t4 a6 t5 a3 t2 a2 t3 a4 li4 c2
a b b b b a - c
a4 t4 a6 t5 a3 t2 a2 t3 a4 li4 c2
a b b b b b a - c
a4 t4 a6 t5 a3 t2 a2 t3 a4 li4 c2
a b b b b b b b b b b a - c
a4 t4 a6 t5 a3 t7 a5 t8 a1 t1 a3 t2 a2 t3 a4 li4 c2
a b b b b b b b b b b b b c a - c
a4 t4 a6 t5 a3 t7 a5 t8 a1 t1 a3 t2 a2 t3 a4 li4 c2
a b b b b b b b b b b b c b a - c
a4 t4 a6 t5 a3 t7 a5 t8 a1 t1 a3 t2 a2 t3 a4 li4 c2
```

All reduced path bindings are then collected in a set. That is, at this point, *deduplication* occurs. If two different rigid patterns yield the same reduced path binding, then a single copy of the path binding is kept. The final result has only two distinct reduced path bindings:

```
a b D b D b D b a - c
a4 t4 a6 t5 a3 t2 a2 t3 a4 li4 c2
a b D b D b D b D b D b A - c
a4 t4 a6 t5 a3 t7 a5 t8 a1 t1 a3 t2 a2 t3 a4 li4 c2
```

Having finished this detailed example, we now look at some other features of the pattern matching algorithm.

Using selectors. After deduplication, any selectors (if present) would be applied. Assume that in our running example we replaced the restrictor TRAIL with the selector ALL SHORTEST. While the number of reduced path bindings would be infinite (since Transfer loops may be taken arbitrarily many times without the trail restriction), the selector would keep the shortest reduced binding path for each pair of endpoints (in our case, a4 and c2), thus returning

```
a b \square b \square b \square b a - c a4 t4 a6 t5 a3 t2 a2 t3 a4 li4 c2
```

Multiple patterns. When more than one pattern, separated by commas, appear after MATCH, each path pattern is solved separately, resulting in finitely many solutions to each path pattern. At this point the cross product of the sets of path bindings is formed, and then filtered on the basis of implicit equi-joins on the global singleton variables and the final WHERE clause.

Path pattern union vs multiset alternation. The consequence of using deduplication is that our running query with path pattern union is equivalent to a query where the last edge pattern is replaced by (a)-[:isLocatedIn]->(c:City|Country).

To avoid deduplication and to maintain four reduced path bindings in the output, one could use multiset alternation instead, replacing the pattern by

6.6 Query Outputs

How should the result of pattern matching be represented to produce the output of a query? We have seen that executing a GPML statement results in a set of path bindings. Presenting this to the

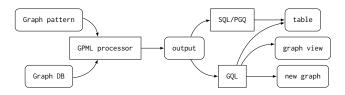


Figure 9: Conceptual diagram of GPML, SQL/PGQ and GQL

user depends on the host language, SQL/PGQ or GQL. Figure 9 shows the relationship between GPML and its two host languages. The output of the GPML processor is consumed by the host to produce the final output requested by the user. For SQL/PGQ, it will be a table. For GQL, the output could be more varied, including a graph view, or a new graph. Indeed, each path binding defines a subgraph of the input graph given by its nodes and edges, together with annotations, given by variables assigned to them in the path binding. This opens up more possibilities for structuring query outputs. While in the initial release of the GQL standard, outputs will be in line with those of SQL/PGQ, it is anticipated that in the future more advanced options will be added.

7 LOOKING FORWARD

In this section we outline the ongoing work on the development of the SQL/PGQ and GQL standards and list several research problems that have arisen in the process of designing the GPML.

7.1 Standards Process: Steps and Timing

The SQL/PGQ and GQL standards are being developed in the international standards committee ISO/IEC JTC1 SC32 WG3 "Database Languages" with input from various national bodies. In particular, the US committee INCITS DM32 "Data Management and Interchange" and DM32's SQL/PGQ and GQL expert groups review all significant US change proposals before they are considered by WG3.

The ISO/IEC JTC1 process has a number of steps with ballots to transition between the stages. The high-level overview is:

- Initial effort develop and expand the draft;
- Committee Draft (CD) Ballot 12 weeks;
- Draft International Standard (DIS) Ballot 20 weeks;
- International Standard (IS) published.

After each ballot, time is needed to resolve the comments submitted. The current schedule for the progression of the SQL/PGQ and GQL standards is shown in Figure 10 (it depends on work that has not been completed and so could change). By the time the DIS ballot starts, the technical specification is fairly stable. Since GPML is the same for GQL and SQL/PGQ, GQL GPML will be fairly stable when SQL/PGQ begins DIS ballot. As SC32 WG3 makes progress on the drafts, it accumulates *Language Opportunities* (LOs). LOs are capabilities that are potentially useful, but are not yet ready for the current versions of the draft standards. Below we provide a sample of LOs pertaining to GPML:

- Constraining a graph pattern through the introduction of isomorphic match modes: for example, an *edge-isomorphic* match requires all edges matched across all constituent path patterns in the graph pattern to differ from each other.
- Queries on multiple graphs in a single concatenated MATCH.

Date	SQL/PGQ	GQL
2017	Work started	
2018		Work started
2021-02-07	CD Ballot End	
2022-02-20		CD Ballot End
2022-12-04	DIS Ballot End	
2023-01-30	Final Text to ISO	
2023-03-13	SQL/PGQ IS Published	
2023-05-21		DIS Ballot End
2023-07-30		Final Text to ISO
2023-09-10		GQL IS Published

Figure 10: SQL/PGQ and GQL Timeline

- Path macros for multiple use in a query.
- Outputting the interleaving of bindings in nested quantifiers, such as [[(p)->(q)]* ->(r)]*.
- Cheapest path search, by adding weights to edges.
- Exporting a graph element or path binding to JSON.

GQL also has LOs that go beyond those common with SQL/PGQ. Examples include property graph keys and constraints [4], system versioned graphs, and stored queries, procedures, and functions. As discussed in Section 6.6, formats such as JSON could potentially be used for returning a raw multi-path binding.

7.2 Research Questions

There are many open questions related to GPML, including establishing the complexity of its various fragments and extending it to capture additional aspects of data, such as the temporal aspect.

Some of the most intriguing questions concern processing unbounded paths. The innocently looking MATCH (x)-[e]->*(y) WHERE AVG(e.a)<1 KEEP ANY SHORTEST may not terminate. Are there interesting classes of predicates on aggregates of group variables for which termination can be guaranteed? How to solve efficiently shortest path queries with arbitrary regular expressions, not just ->* as in Dijkstra's algorithm? Can we handle more complex optimization problems, such as maximizing an objective function subject to an upper bound on the length or cost of the path (e.g., "What is the most scenic route to the airport in at most 2 hours?").

Another direction is to consider fully recursive graph patterns, permitting multiple self-references, not just a single one like in the * operator. Such patterns might be used to search for trees and other structures more complex than paths. Is there intuitive syntax to express such patterns? What real-world problems might they address? What is the cost of adding them to GPML?

ACKNOWLEDGMENTS

The work of the FSWG is supported by grants from Neo4j held at the University of Edinburgh and ENS-Paris. The academic group also gratefully acknowledges support of the following research grants: EPSRC grants N023056 and S003800 (Libkin); DFG grants 369116833 and 431183758 (Martens); NCN grant 2018/30/E/ST6/00042 (Murlak); ANID – Millennium Science Initiative Program – Code ICN17_002 (Vrgoč); ANR grants *QUID*, code ANR-18-CE40-0031 (Francis and Marsault) and *VeriGraph*, code ANR-21-CE48-0015 (Libkin).

REFERENCES

- Serge Abiteboul, Dallan Quass, Jason McHugh, Jennifer Widom, and Janet L. Wiener. 1997. The Lorel Query Language for Semistructured Data. Int. J. Digit. Libr. 1, 1 (1997), 68–88. https://doi.org/10.1007/s007990050005
- [2] Renzo Angles, Marcelo Arenas, Pablo Barceló, Peter A. Boncz, George H. L. Fletcher, Claudio Gutierrez, Tobias Lindaaker, Marcus Paradies, Stefan Plantikow, Juan F. Sequeda, Oskar van Rest, and Hannes Voigt. 2018. G-CORE: A Core for Future Graph Query Languages. In SIGMOD'18. ACM, 1421–1432.
- [3] Renzo Angles, Marcelo Arenas, Pablo Barceló, Aidan Hogan, Juan L. Reutter, and Domagoj Vrgoc. 2017. Foundations of Modern Query Languages for Graph Databases. ACM Comput. Surv. 50, 5 (2017), 68:1–68:40.
- [4] Renzo Angles, Angela Bonifati, Stefania Dumbrava, George Fletcher, Keith W. Hare, Jan Hidders, Victor E. Lee, Bei Li, Leonid Libkin, Wim Martens, Filip Murlak, Josh Perryman, Ognjen Savkovic, Michael Schmidt, Juan F. Sequeda, Slawek Staworko, and Dominik Tomaszuk. 2021. PG-Keys: Keys for Property Graphs. In SIGMOD '21: International Conference on Management of Data. ACM, 2423–2436.
- [5] Marcelo Arenas, Sebastián Conca, and Jorge Pérez. 2012. Counting beyond a Yottabyte, or how SPARQL 1.1 property paths will prevent adoption of the standard. In World Wide Web (WWW). ACM, 629–638.
- [6] Pablo Barceló. 2013. Querying graph databases. In Principles of Database Systems (PODS). ACM, 175–188.
- [7] Pablo Barceló, Leonid Libkin, Anthony Widjaja Lin, and Peter T. Wood. 2012. Expressive languages for path queries over graph-structured data. ACM Trans. Database Syst. 37, 4 (2012), 31:1–31:46.
- [8] Pablo Barceló, Leonid Libkin, and Juan L. Reutter. 2014. Querying regular graph patterns. Journal of the ACM 61, 1 (2014), 8:1–8:54.
- [9] Béla Bollobás. 2013. Modern Graph Theory. Vol. 184. Springer Science & Business Media
- [10] Tim Bray, Jean Paoli, C. M. Sperberg-McQueen, Eve Maler, and François Yergeau. 2008. Extensible Markup Language (XML) 1.0 (Fifth Edition). W3C Recommendation. https://www.w3.org/TR/2008/REC-xml-20081126/
- [11] Diego Calvanese, Giuseppe De Giacomo, Maurizio Lenzerini, and Moshe Y. Vardi. 2000. Containment of Conjunctive Regular Path Queries with Inverse. In Knowl. Representation & Reasoning (KR). Morgan Kaufmann, 176–185.
- [12] Diego Calvanese, Giuseppe De Giacomo, Maurizio Lenzerini, and Moshe Y. Vardi. 2003. Reasoning on regular path queries. SIGMOD Record 32, 4 (2003), 83–92.
- [13] Diego Calvanese, Giuseppe De Giacomo, Maurizio Lenzerini, and Moshe Y. Vardi. 1999. Rewriting of Regular Expressions and Regular Path Queries. In Proceedings of the Eighteenth ACM SIGACT-SIGMOD-SIGART Symposium on Principles of Database Systems, May 31 - June 2, 1999, Philadelphia, Pennsylvania, USA, Victor Vianu and Christos H. Papadimitriou (Eds.). ACM Press, 194–204. https://doi. org/10.1145/303976.303996
- [14] Isabel F. Cruz, Alberto O. Mendelzon, and Peter T. Wood. 1987. A Graphical Query Language Supporting Recursion. In Proceedings of the Association for Computing Machinery Special Interest Group on Management of Data 1987 Annual Conference, San Francisco, CA, USA, May 27-29, 1987, Umeshwar Dayal and Irving L. Traiger (Eds.). ACM Press, 323-330. https://doi.org/10.1145/38713.38749
- [15] Richard Cyganiak, David Wood, and Markus Lanthaler. 2014. RDF 1.1 Concepts and Abstract Syntax. W3C Recommendation. https://www.w3.org/TR/rdf11concepts/
- [16] Alin Deutsch, Yu Xu, Mingxi Wu, and Victor E. Lee. 2019. TigerGraph: A Native MPP Graph Database. arXiv:1901.08248 http://arxiv.org/abs/1901.08248
- [17] Alin Deutsch, Yu Xu, Mingxi Wu, and Victor E. Lee. 2020. Aggregation Support for Modern Graph Analytics in TigerGraph. In Proceedings of the 2020 International Conference on Management of Data, SIGMOD Conference 2020, online conference [Portland, OR, USA], June 14-19, 2020, David Maier, Rachel Pottinger, AnHai Doan, Wang-Chiew Tan, Abdussalam Alawini, and Hung Q. Ngo (Eds.). ACM, 377–392. https://doi.org/10.1145/3318464.3386144
- [18] Mary F. Fernandez, Daniela Florescu, Alon Y. Levy, and Dan Suciu. 1997. A Query Language for a Web-Site Management System. SIGMOD Rec. 26, 3 (1997), 4–11. https://doi.org/10.1145/262762.262763
- [19] Diego Figueira, Adwait Godbole, Shankara Narayanan Krishna, Wim Martens, Matthias Niewerth, and Tina Trautner. 2020. Containment of Simple Conjunctive Regular Path Queries. In International Conference on Principles of Knowledge Representation and Reasoning (KR). 371–380.
- [20] Nadime Francis, Alastair Green, Paolo Guagliardo, Leonid Libkin, Tobias Lindaaker, Victor Marsault, Stefan Plantikow, Mats Rydberg, Petra Selmer, and Andrés Taylor. 2018. Cypher: An Evolving Query Language for Property Graphs. In Proceedings of the 2018 International Conference on Management of Data. Association for Computing Machinery, New York, NY, USA, 1433–1445.

- https://doi.org/10.1145/3183713.3190657
- [21] Alastair Green, Paolo Guagliardo, and Leonid Libkin. 2021. Property graphs and paths in GQL: Mathematical definitions. Technical Reports TR-2021-01. Linked Data Benchmark Council (LDBC). https://doi.org/10.54285/ldbc.TZJP7279
- [22] William L. Hamilton. 2020. Graph Representation Learning. Synthesis Lectures on Artificial Intelligence and Machine Learning 14, 3 (2020), 1–159.
- on Artificial Intelligence and Machine Learning 14, 3 (2020), 1–159.

 [23] Steve Harris and Andy Seaborne. 2013. SPARQL 1.1 Query Language. W3C Recommendation. http://www.w3.org/TR/sparql11-query/
- [24] Aidan Hogan, Eva Blomqvist, Michael Cochez, Claudia d'Amato, Gerard de Melo, Claudio Gutiérrez, Sabrina Kirrane, José Emilio Labra Gayo, Roberto Navigli, Sebastian Neumaier, Axel-Cyrille Ngonga Ngomo, Axel Polleres, Sabbir M. Rashid, Anisa Rula, Lukas Schmelzeisen, Juan F. Sequeda, Steffen Staab, and Antoine Zimmermann. 2021. Knowledge Graphs. ACM Comput. Surv. 54, 4 (2021), 71:1– 71:37. https://doi.org/10.1145/3447772
- [25] John Jumper, Richard Evans, Alexander Pritzel, Tim Green, Michael Figurnov, Olaf Ronneberger, Kathryn Tunyasuvunakool, Russ Bates, Augustin Zidek, Anna Potapenko, Alex Bridgland, Clemens Meyer, Simon A A Kohl, Andrew J Ballard, Andrew Cowie, Bernardino Romera-Paredes, Stanislav Nikolov, Rishub Jain, Jonas Adler, Trevor Back, Stig Petersen, David Reiman, Ellen Clancy, Michal Zielinski, Martin Steinegger, Michalina Pacholska, Tamas Berghammer, Sebastian Bodenstein, David Silver, Oriol Vinyals, Andrew W Senior, Koray Kavukcuoglu, Pushmeet Kohli, and Demis Hassabis. 2021. Highly accurate protein structure prediction with AlphaFold. Nature 596, 7873 (Aug. 2021), 583-589.
- [26] Property Graph Query Language. 2021. PGQL 1.4 Specification. https://pgql-lang.org/spec/1.4/
- [27] Leonid Libkin, Wim Martens, and Domagoj Vrgoč. 2016. Querying Graphs with Data. Journal of the ACM 63, 2 (2016), 14:1–14:53.
- [28] Katja Losemann and Wim Martens. 2013. The complexity of regular expressions and property paths in SPARQL. ACM Trans. Database Syst. 38, 4 (2013), 24.
- [29] Yao Ma and Jiliang Tang. 2021. Deep Learning on Graphs. Cambridge University Press.
- [30] Wim Martens and Tina Trautner. 2018. Evaluation and Enumeration Problems for Regular Path Queries. In *International Conference on Database Theory (ICDT)* (LIPIcs, Vol. 98). Schloss Dagstuhl - Leibniz-Zentrum für Informatik, 19:1–19:21.
- [31] Alberto O. Mendelzon, George A. Mihaila, and Tova Milo. 1996. Querying the World Wide Web. In Proceedings of the Fourth International Conference on Parallel and Distributed Information Systems, December 18-20, 1996, Miami Beach, Florida, USA. IEEE Computer Society, 80–91. https://doi.org/10.1109/PDIS.1996.568671
- [32] Alberto O. Mendelzon and Peter T. Wood. 1989. Finding Regular Simple Paths in Graph Databases. In Proceedings of the Fifteenth International Conference on Very Large Data Bases, August 22-25, 1989, Amsterdam, The Netherlands. Morgan Kaufmann Publishers Inc., 185–193.
- [33] Alberto O. Mendelzon and Peter T. Wood. 1995. Finding Regular Simple Paths in Graph Databases. SIAM J. Comput. 24, 6 (1995), 1235–1258.
- [34] openCypher. 2017. Cypher Query Language Reference, Version 9. https://github.com/opencypher/openCypher/blob/master/docs/openCypher9.pdf
- [35] openCypher. 2021. Usage of Cypher. https://opencypher.org/projects/
- [36] Éric Prud'hommeaux and Andy Seaborne. 2008. SPÁRQL Query Language for RDF. W3C Recommendation. http://www.w3.org/TR/rdf-sparql-query/
- [37] Jonathan Robie, Michael Dyck, and Josh Spiegel. 2017. XML Path Language (XPath) 3.1. W3C Recommendation. https://www.w3.org/TR/xquery-31/
- [38] Jonathan Robie, Michael Dyck, and Josh Spiegel. 2017. XQuery 3.1: An XML Query Language. W3C Recommendation. https://www.w3.org/TR/xquery-31/
- [39] Sherif Saki, Angela Bonifati, Hannes Voigt, Alexandru Iosup, Khaled Ammar, Renzo Angles, Walid G. Aref, Marcelo Arenas, Maciej Besta, Peter A. Boncz, Khuzaima Daudjee, Emanuele Della Valle, Stefania Dumbrava, Olaf Hartig, Bern-hard Haslhofer, Tim Hegeman, Jan Hidders, Katja Hose, Adriana Iamnitchi, Vasiliki Kalavri, Hugo Kapp, Wim Martens, M. Tamer Özsu, Eric Peukert, Stefan Plantikow, Mohamed Ragab, Matei Ripeanu, Semih Salihoglu, Christian Schulz, Petra Selmer, Juan F. Sequeda, Joshua Shinavier, Gábor Szárnyas, Riccardo Tommasini, Antonino Tumeo, Alexandru Uta, Ana Lucia Varbanescu, Hsiang-Yun Wu, Nikolay Yakovets, Da Yan, and Eiko Yoneki. 2021. The future is big graphs: a community view on graph processing systems. Commun. ACM 64, 9 (2021), 62–71. https://doi.org/10.1145/3434642
- [40] TigerGraph Team. 2021. TigerGraph Documentation version 3.1. https://docs.tigergraph.com/
- [41] Oskar van Rest, Sungpack Hong, Jinha Kim, Xuming Meng, and Hassan Chafi. 2016. PGQL: a property graph query language. In Proceedings of the Fourth International Workshop on Graph Data Management Experiences and Systems. ACM, 1-6.
- [42] Peter T. Wood. 2012. Query languages for graph databases. SIGMOD Record 41, 1 (2012), 50–60.